Chp 15/Lect 1: Chem Rxn & Writing Chem Formulas: 2 pts ec

Chemical Change: Ice melting & water freezing are both examples of physical changes. During a physical change, a substance changes form, but remains the same substance. A chemical change turns 1 or more substances into different substances that usually have different properties (they now look different, smell different, act differently, etc.) Chemical change is really important & we use it everyday to make necessary substances like rubber, plastic, medicine, etc.

A chemical reaction is material changing from a beginning mass to a resulting substance. The conclusion of a chemical reaction is that new material or materials are made, along with the disappearance of the mass that changed to make the new. This _______ that new elements have been made. In order to make new elements, the nuclear contents must change, and that requires major amounts of energy.

What is a chemical reaction?

A system of chemical changes that involve the breaking & reforming of bonds to create new substances. The result: a brand new substance

REACTANTS → PRODUCTS

- combined together
- bonds break
- atoms rearrange

- newly formed bonds
- brand new substances

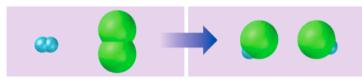
Video Notes #1: Bill Nye. Take notes:

Signs of a Chemical Reaction

4. _____ change - energy change

Parts of a Chemical Reaction

In cooking, ingredients are combined to make food. In chemical reactions, reactants are combined to make products. The _____ are substances that are combined & changed in the reaction. The _____ are the new substances that result from the reaction.

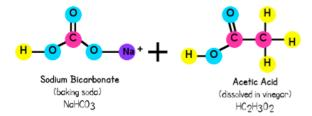


Example #2: Baking soda & Vinegar What is the actual reaction between baking soda & vinegar? Reactants:

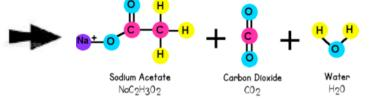
Example #1: Hydrochloric Acid

- * Reactants: hydrogen (H₂ gas) & chlorine (Cl₂ gas)
- *The bonds break, the elements rearrange, and& form new bonds with each other.
- * Products: 2 HCI

Now, break the bonds, rearrange the atoms, and what do you get??? Products:



ADD IT UP: How many total atoms are there?
_____ Hydrogen _____ Sodium
____ Oxygen _____ Carbon



ADD IT UP: How many total atoms are there?

_____ Hydrogen _____ Sodium

____ Oxygen _____ Carbon

A chemical reaction rearranges the atoms of the reactants to form new compounds of the products. No new atoms are created!

BrainPop Video: Conservation of Mass. Complete questions on BP page

The Law of		The mass of the reactants	the
mass or the products OR: Mass is N	JEVER		
Or you can't get so	methin' outta n	nothing.	
Video 2: Law of Conservation of Mas	ss Notes:		
Chemical Formulas/Equations:			
A molecule or compound consists of at	·least two ato	ms that are	The
chemical formula of a molecule or com	pound states h	ow many atoms of each	are in one
of its molecules. This formula is simile	ar to an algebro	aic formula in its use of symbols. The	e description of
a compound with numbers and symbols	s is called a che	emical formula. Some formula can be	quite complex.
Ais a	way to describ	e what goes on in a chemical reac	tion, the actual
change in a material. Chemical equation			
elements, ionic or covalent compounds			
pointing to the right that indicates th			
theor mater	_	_	_
arrow are the		·	action.
		PLES OF CHEMICAL CHANGES	
Chemical formulas		hown in chemical formulas:	. 1: -: 1
Chemical formulas are designations		actions, also called chemical changes	
of molecules and compounds in		in a chemistry lab. Here are some ex	•
		actions with the corresponding chemi	
similar	•	oon tarnishes. The silver reacts with silver sulfide, the black material we	
to that used in Algebra.			can rarmsn.
This is a way to show the exact	2 Ag + S> 2. An iron bar rusts. The iron reacts with oxygen in the air to		
number of atoms & compounds in	make rust. 4 Fe + 3 O2>		
a chemical reaction. We write the chemical equation for baking soda &	3. Methane burns. Methane combines with oxygen in the air to		
vinegar as follows:	make carbon dioxide and water vapor. CH ₄ + 2 O2>		
NaHCO ₃ + HC ₂ H ₃ O ₂ >	4. An antacid (calcium hydroxide) neutralizes stomach acid		
$NaC_2H_3O_2 + CO_2 + H_2O$	(hydrochlor	•	
BrainPop: Chemical Equ	•	_	
·			
Complex formulas Just as in Algebra, you can use parent	heses to	In more complex moleculesespe	cially in organic
separate parts in a complex formula. (substancesthe configuration be	
is the formula for nitroglycerin, a high	•	important. Carbon dioxide is CO ₂	
	, 5		,

substance. $C_3H_5(NO_3)_3$

This formula shows that nitroglycerin consists of 3 atoms of C, 5 atoms of H and then 3 NO_3 nitrate ions. If the parentheses were not used, you might have a formula like: C3H5N3O9

The number of atoms for each element would be correct, but it wouldn't help to describe the true structure of the nitroglycerin molecule. Remember that molecules are 3-dimensional collections of atoms.

there is one atom of carbon and two atoms of oxygen in the molecule. To show the number of molecules, a full sized number is located in front of the molecule. This is called a ___ For example 4 molecules of carbon dioxide is designated as: 4CO2 This means there are a total of 4 C atoms and 8 O atoms in the combination. A way to remember this--taken from Algebra--is to think of it as $4 \times (CO_2)$.

BALANCING EQUATIONS

Now comes the fun part, balancing the reaction. The Law of Conservation a chemical reaction there Each type of elamount before the reaction and after the reaction, or as reactant and product. materials that participate in the reaction, so you must write an integer coefficient of) each material in the reaction to make sure every type of atom has the soft the reaction.	ement will have the same But you cant change the ent in front of (to the
1. Nitrogen gas plus hydrogen gas under pressure and at high temperature turn into ammonia. First write the materials correctly. Nitrogen and hydrogen are diatomic gases. Ammonia is a binary covalent memory item. The nitrogen and hydrogen are the reactants, and the ammonia is the product. Leave room for the coefficients in front of the materials.	_ N ₂ + _ H ₂ > _ NH ₃
2. You can begin with either the nitrogen or the hydrogen. There are two nitrogen atoms on the left and only one on the right. In order to balance the nitrogen atoms, place a 2 in front of the ammonia.	_ N ₂ + _ H ₂ > 2 NH ₃
3. There are two hydrogens on the left and six on the right. We balance the hydrogens by placing a 3 in front of the hydrogen gas.	_ N ₂ + 3 H ₂ > 2 NH ₃
4. Now go back and check to make sure everything is balanced. There are two nitrogen and six hydrogens on both sides of the reaction. It is balanced. There is no coefficient shown in front of the nitrogen. There is no need to write ones as coefficients. The reaction equation is:	N ₂ + 3 H ₂ > 2 NH ₃
THE 4 RULES OF CHEMICAL REACTIONS	
 Chemical reactions are processes in which atoms are different combinations of molecules. Reactants interact, change bonds, and form products with _ 	into
chemical properties.	
3. In a reaction, the number of atoms stays the	, no matter how they
are arranged, so their total mass stays the same. 4. Chemical reactions usually liberate/ or absor	rh heat
i. Ontomical reactions assumy inserting	J 11041.

In Conclusion:

The number of atoms of each element in a chemical formula is designated by the small number behind each element symbol. If there is no number, it is assumed there is only one of that element. A large number in front of a compound designates how many units there are of that compound. Parentheses can be used to designate a special structure, where other molecules are attached to the larger, complex molecule.

Ź,	
ionic	_
bond,	4
3	Z
for covalen	11
t bond, or l	_
9	C
Z	_
M for me	7
retallic bond.	Ď
_	C
l/2 poi	
100	
(g)	C
	ũ

rite I for ionic bor	Vrite I for ionic bond, C for covalent bond, or M for metallic bond. (1/2 point each)	•		:		:
	An attraction between positive & negative ions An attraction between a positive metal ion & the negative electrons in a metal	He	NEON 10	Ne	18	Ar
	When two atoms share electrons equally	H		:	A	:
	Created when two atoms transfer electrons		E		E	3
	Occurs between two metals)	URIN 9	Ë:	ORIN 17	ļ
	Occurs between a metal & a nonmetal	20		:		:(
	Occurs between two nonmetals					
	Found in regular sugar, Splenda, & equal	L -	EN):		:
	Found in regular table salt (NaCl)	B 1 .	OXYG 8	.0	16	S
0.	Possess high melting & boiling points	4	(:	
	Possess low melting & boiling points	T/S	ΞN	3	RUS	
2.	Create rigid crystalline substances		ROGI 7	Ņ	15 •	P
3.	Do not conduct electricity	C	NIT	•	PHOS	•
4	Great conductors heat or electricity	V				
5.	Conducts heat or electricity only when dissolved in water		BON 6	Ċ٠	CON 4	į.
se your periodic to onmetal), or Both (ise your periodic table to classify the substances as Ionic (metal – nonmetal), Covalent (nonmetal – onmetal), or Both (contains both). (1/2 point each)	/IE		•		·S
xample: CaCl ₂	Calcium is a metal & chlorine is a nonmetal, so CaCl ₂ contains an ionic bond.	F		3.		1.
6.	CO ₂ 26. NH,Cl	E	BOR 5	·Ę	13 _•	·A
7		L	1		1 /	
,se				e		g.
9.	K ₂ O 29 NaOH		BERRY	B	MAGN 1:	M
0.	NaF 30 NO,		В			
-				i ·	ı	a·
2	CH ₄ 32 FeCl ₃	iYDRO	LITH 3	L	SOD 1	N
3.		•				
.4						
5.	MgO					

POTASSIUM 19	CALCIUM 20
17 .	c.